




Exclusive Hardwood Floorings

There is nothing better than "REAL TIMBER FLOORING".

Harmony Timber Floors care about your home.

For your next project let the experts help you with your journey...





Welcome to Harmony Timber Floors...

Heritage – Natural Oak

Introduction


Harmony Timber Floors Established 2001 is an Australian Family owned Company, We specialize in the manufacture, importation and installation of Engineered Timber Floors, Hybrid SPC Vinyl & Laminate Flooring. Harmony Timber Floors are Pioneers in the Engineered Flooring market, Harmony were one of the original manufactures & importers of Engineered Floors into Australia.

Harmony Timber Floors have built up a solid reputation within the Queensland and New South Wales construction sectors working on a variety of projects with key industry builders and developers. Some recent highlights have included working with Multiplex on the Jewel project Gold Coast, we are currently preferred suppliers to some of Queensland's largest developers including Sunland Group, Lend Lease, Hutchinson Builders, G.J Gardner, Condev Constructions and several other large Developers – Builders.

Harmony Timber Floors have custom made and provided Timber Flooring to some of Australia's largest retailers including, Carpet One and ALDI Supermarkets. These relationships have been developed by providing quality products at extremely competitive price points with an emphasis on reliability both in meeting supply and installation deadlines.

Harmony Timber Floors is a member of the Australian Timber Floor Association (ATFA) and Master Builders, we pride ourselves on only using quality materials and trades people when completing each and every project. Harmony Timber Floors have manufacturing Facilities in Indonesia, China and Malaysia, Harmony is in a position to create customized solutions for our clients to meet the Aesthetic requirements of Architects at a price and quality point demanded by builders and end-users.





Harmony Timber Floors are harvested from Legal sustainable forests. The floors are engineered with a Hardwood Top Layer of solid timber, known as a lamella, the Lamella is sawn which gives you an exact look and feel of solid timber, the surface can be re-sanded as you would a normal solid floor, however the benefits of an engineered floor far outweigh those of a solid timber floor.

Engineered Boards are now recognised as being much better than the old fashioned method of Solid boards, which are no way as structurally stable as an engineered board. No two boards are the same, as you would expect from a real timber floor. Harmony Timber Floors use ply-wood as its structure, Plywood is well known for its stability and strength, Harmony Timber Floors will not cup bend or twist.

Someday all timber floors will be made this way.





Architects | Designers | Developers

Harmony timber floors can custom make & design your exclusive floors to suit your budget

Colours | Sizes | Finishes

Harmony Timber Floors can custom your specific colours


We are able to tailor make for you, your style choice of size & colours, to suit your budget

We will create to meet your needs









Why choose an engineered timber floor over a traditional solid timber floors

There are several positive reasons why an engineered timber floors is better than a solid

- Engineered Hardwood Timber Floors are Real Hardwood Timber Floors
- Engineered Hardwood Timber Floors are far more stable than Solid Timber Floors
- Engineered Hardwood Timber Floors are sustainable, only the top Wear layer is the Important Hardwood Surface Wear Layer
- Engineered Hardwood Timber Floors Structure/Body are made up of cross ply-wood
- Harmony Engineered hardwood Timber floors with a 2mm-6mm wear layer can be re-sanded, just like a solid floor
- Engineered Hardwood Timber Floors can be installed Glue-Down giving a Solid Underfoot feel or they can be Floated
- Engineered Hardwood Timber Floors are far quicker to Install, therefore more cost Effective Saving Thousands of Dollars on projects
- Engineered Hardwood Timber Floors do not need as many Expansion Joints as they are far more Dimensionally Stable
- Harmony Engineered Hardwood Floors installed Glue– Down Method can be silicone around the Cabinetry & Skirtings giving a far better overall appearance (this cannot be done with Solid Floors)



- Harmony Engineered Hardwood Timber Floors have a far better & Harder Coating applied under controlled conditions allowing for a Twenty Five Year Warranty on the Surface Wear Layer
- Harmony Engineered Hardwood Timber Floors have a Lifetime Structural Warranty
- Engineered Hardwood Timber Floors can be easily repaired and boards can be removed without having to re-seal the whole floor saving Thousands of Dollars
- Engineered Hardwood Timber Floors can be installed on top of almost any surface such as; directly onto concrete or Yellow tongue particle board, old tiled floors, old timber floors
- Engineered Hardwood Timber Floors can come in a square edge joints, giving you a floors that looks & feels like a traditional solid Floor with all the Added Benefits of being Engineered, or the traditional micro bevel finish

TONGUE & GROOVE FIXING SYSTEM WEAR LAYER (LAMELLA) FOR STRENGHT & STABILITY








Sizing Diagram

Custom Sized Boards: Harmony Timber Floors offers exclusive board sizing to suit your project, these boards are hand detailed, tailer made and finished in UV Lacquer or UV hard wax oiled, you create your own style and grade, from high end AB grade boards to the real Rustic / distressed look of ABCDE grade, anything is possible and affordable, you tell us what you need and we will have our production team make up a sample to suit your colour pallet.




















There is nothing better than real timber floors







Installation Methods:

Glued-down, snaked method	√
Glued-down, full trowel method	V
Floated method, on accoustic membrane	J
Floated method, on underlay	J
Twenty five year surface wear warranity	V
ifetime structural warranity	V



DUSTY CLOUD Lightly brushed, light limed washed with invisible natural coating



NATURAL CASTLE OAK Lightly brushed, Rustic, natural invisible coating ABCD grade




HERRINGBONE - BEACH HOUSE Lightly brushed, bleached white, limed washed with invisible natural coating



BROKEN BARK
Lightly brushed, stained, smoked, light
limed washed with invisible natural coating



NATURAL OAK Natural Satin Finish Coating, AB Grade



HERRINGBONE - DUSTY CLOUD Lightly Brushed, light Limed washed with Invisible Natural Coating



BEACH HOUSE Lightly brushed, bleached white, limed washed with invisible natural coating



AUTUMN LEAF Lightly Brushed, natural stained, Invisible Coating

34



Installation Methods:


Glued-down, snaked method	√
Glued-down, full trowel method	√
Floated method, on accoustic membrane	√
Floated method, on underlay	√
Twenty five year surface wear warranity	√
Lifetime structural warranity	√



SAHARA OAK Smoked Slightly, Brushed, Stained, UV Lacquer Invisible Coating



ISLAND SANDS Limed-Stained, Lightly brushed, UV Lacquer Invisible Coating



SAHARA OAK HERRINGBONE Limed-Stained, Lightly brushed, UV Lacquer Invisible Coating



EXPRESSO Brushed, Stained, UV Lacquer Invisible Coating



WARM OAK Smoked, UV Lacquer Invisible Coating, 40% Satin Sheen



BEACH COTTAGE HERRINGBONE Smoked Slightly, Brushed, Stained, UV Lacquer Invisible Coating



BEACH COTTAGE Limed-Stained, Lightly brushed, UV Lacquer Invisible Coating



GREY OAK Smoked Slightly, Brushed, Stained, UV Lacquer Invisible Coating



NATURAL OAK HERRINGBONE Smoked Slightly, Brushed, Stained, UV Lacquer Invisible Coating

36

